

## **FEATURES & SPECIFICATIONS**

#### **INTENDED USE**

A shallow economy designed wrap around fluorescent luminaire available for the use with two lamps in either two or four foot lengths. Low initial cost, maintenance free, this series also delivers excellent brightness control.

## SIZE W x L x H in inches (mm)

- 2 Lamp 7.625W x 24L x 3Dp (2ft.)
- 2 Lamp 13W x 24L x 3Dp (2ft.)
- 4 Lamp 7.625W x 48L x 3Dp (4ft.)
- 4 Lamp 13W x 48L x 3Dp (4ft.)

## LAMP

2, 3, or 4 lamp positions

#### **CONSTRUCTION**

Completely die formed from heavy gauge cold rolled steel. Design embossed ends are locked and secures to the housing. Wireway cover snaps on or off without tools.

## **ELECTRICAL**

Unless otherwise specified, ballasts are rapid start class "P" thermally protected, H.P.F., CBM-ETL. Optional ballasts available include: energy saving (ESB), electronic (ELB), dimming (DIM), low temperature (LW). Standard voltage on all fixtures is 120V 60Hz AC, or as specified. Sufficient knockouts are provided on the back and ends for all connections and through wiring. All fixtures bear U.L. labels.

### MOUNTING

Suitable for individual or continuous run installations. May be surface or pendant mounted.

## 207 Series Shallow Economy Wraparound



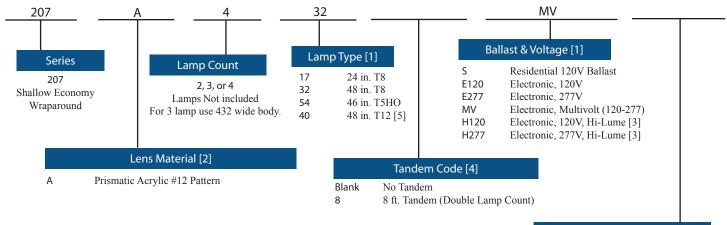
### **DIFFUSERS**

A crystal clear diffuser extruded from 100% virgin acrylic that will maintain its color under normal conditions, indefinitely. Linear prisms on the interior side walls direct the light ceilingwards, which can then refract back down, The bottom is composed of an evenly spaced pattern of conical prisms yeilding low brightness, glarefree diffused light. Diffuser is lift and shift for ease of relamping and cleaning and is capable of hanging down from either side of the housing.

#### LISTING

Fixture & Ballast: UL Listed Ballast: Thermally protected, class P, HPF, Non PCB

# ORDERING INFORMATION 207 A 4 32 MV



## Options [1]

EM Emergency ballast, 500 lumens EM14 Emergency ballast, 1400 lumens

Note: EM14 required for T5HO lamps

### Notes

- [1] See end of T02SURF for many additional lamps, ballasts, finishes, and options.
- [2] Custom louvers available in any cell configuration. Consult factory for additional information.
- [3] HiLume and LoLume ballasts available for T8 lamps only.
- [4] Consult factory for custom finishes.
- [5] Magnetic & Electronic T12 ballasts drive a 34W energy saver lamp.

Texas Fluorescents

2055 Luna Rd. Suite 142 Carrollton, TX 75006 Phone: 972-247-3171 Fax: 972-247-0200

www.texasfluorescents.com emaiil: sales@texasfluorescents.com

Catalog Number:
Notes:

## 207 Series

**Shallow Economy Wraparound** 

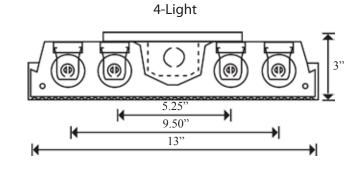




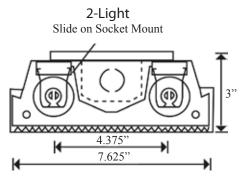
## **DIMENSIONS**

All dimensions are inches. Specifications subject to change without notice.

## **End Views**



3-Light **(1**) 9.50" 13"



## **PHOTOMETRICS**

Calculated using the zonal cavity method in accordance with IESNA LM41 procedure. Lamp configurations shown are typical. Photometric data on these and other configurations available upon request.

## Coefficients of Utilization

Floor	20%	20%	20%	20%	20%	20%	20%	20%	20%	20%	20%	20%	20%	20%	20%	20%	20%
Ceiling	80%	80%	80%	80%	70%	70%	70%	70%	50%	50%	50%	30%	30%	30%	10%	10%	10%
Wall	70%	50%	30%	10%	70%	50%	30%	10%	50%	30%	10%	50%	30%	10%	50%	30%	10%
RCR Zonal cavity coefficients 209 Spacing ratio. Along 1.2 Across 1.4																	
1	78	74	71	68	75	72	69	66	67	65	63	63	62	60	60	58	57
2	71	65	60	56	68	63	58	54	59	55	52	56	53	50	53	50	48
3	65	57	52	47	63	56	50	46	53	48	44	50	46	43	47	44	41
4	60	51	45	40	57	50	44	39	47	42	38	44	40	37	42	39	36
5	54	45	39	34	52	44	38	33	42	36	32	39	35	32	37	34	31
6	50	40	34	29	48	39	33	29	37	32	28	36	31	27	34	30	27
7	46	36	30	26	45	35	30	25	34	28	25	32	27	24	31	26	23
8	43	33	26	22	41	32	26	22	30	25	21	29	24	21	28	23	20
9	39	29	23	19	38	29	23	19	27	22	19	26	21	18	25	21	18
10	36	27	21	17	35	26	21	17	25	20	16	24	19	16	23	19	16

## **Distribution Curve**

