Aisle Lighting PATH







Aisle Lighting PATH

- Even light distribution

- Even light distribution
 Tool-less slide-in structue for easy installation
 Continuous run installation
 Comparable to fluorescent 2-lamp 32W T8
 Works with occupancy sensor SHA-B-277V
 Dimmable, 1-10V dimming to 10%-100%
 Max. linkable length: 160' per run @120VAC, 300' per run @277VAC
 Lifetime: 50,000hrs (ta=95°F, 35°C)
 Ta: 40°F=255°F (2010° 35°C)
- Ta: -4°F~95°F (-20°C~35°C) Material: Aluminum alloy
- 12W/ft, 1320lm/ft











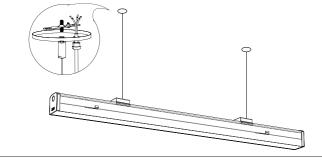
Dimensions: (inches/mm)





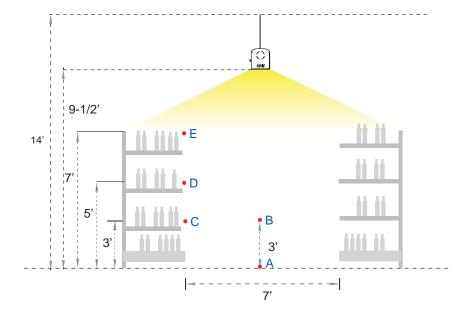


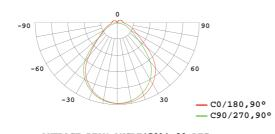
Wiring Diagram



Spacing Distribution of Illuminance(unit:fc)

Specialized Candlepower Distribution





AVERAGE BEAM ANGLE(50%):90 DEG

A B		С	D	Е
55 HFC	78 HFC	39 VFC	46 VFC	53 VFC

Aisle Lighting PATH

How to order using our catalog numbers:

Example: PATH-4730K90WPM

Series		Length	Color Temp	Beam Angle	Finish	Installation
PATH	-	47 - 47.2"(1200mm) 95 - 94.5"(2400mm)	30K - 3000K 40K - 4000K	90 -90°	W - White	PM - Pendant Mounting

	Model	Description				
Catalog No.		Rated Input	Ra	Wattage	Luminous Flux (TYP@4000K)	Include
PATH-4730K90WPM	PATH-L150-277V - PATH-L300-277V	120~277VAC	85	48W	5520lm	1pc LED fixture 2pcs Mounting clips 2pcs End caps
PATH-4740K90WPM						
PATH-9530K90WPM		120~277VAC 85	0.E	96W	11040lm	
PATH-9540K90WPM			65			

^{*}Note: 160' per run @120VAC, 300' per run @277VAC.

Optional

Catalog No.	Description	Photo
PFC10-PT	Power feed cord 12/3 SJT 120" (10'), including 10 pcs tie wraps	
AC10-PT	Aircraft cable 10', without ceiling plate canopy	
PFA-PT	Power feed assembly, including cable coupler (threaded for 1/4-20 stud), cable holder with screw and washer, cable(10°), 1/4-20 hanger bolt, junction box cross bar and 5" ceiling plate canopy with opening in the celling plate for the power cord, without power cord.	
ACP-PT	Aircraft cable pack, including cable coupler (threaded for 1/4-20 stud), cable holder with screw and washer, cable(10'), 1/4-20 hanger bolt, junction box cross bar and 5" ceiling plate canopy.	
HC-PT	Hard connector	

Aisle Lighting PATH

Installation

