

CATALOG#:

PROJECT:

TYPE:



Polygon Series

The Parallel

The Polygon series offers an interesting opportunity to create a statement in your space with a hanging luminaire system. Choose from multiple standard patterns or develop your own custom pattern of L23 fixtures.

The Parallel has specially designed brackets that allow for construction of linear parallel configurations. The popular L23 fixtures provide bright, white and energy efficient illumination with up and down lighting options. Revolutionize lighting in your space with an innovative and refreshing fixture.

CONSTRUCTION

Brackets are laser cut, fabricated, and robot-welded from 14-gauge powder coated cold-rolled steel with custom colors available.

OPTIONS

14W emergency battery backup integrated in all fixtures 4 foot long and above.

FLAIR

Customize the color of your brackets and/or end caps to add flair to your unique hanging luminaire system. Consult factory for more information.

SYSTEM DIMENSIONS

24" L23 fixture: 29"L x 9"W x 3"H 48" L23 fixture: 53"L x 9"W x 3"H 72" L23 fixture: 77"L x 9"W x 3"H 96" L23 fixture: 101"L x 9"W x 3"H

SPECIFICATIONS

- 4 standard fixture sizes 24", 48",
 72", and 96"
- Several bracket options
- Customizable bracket, fixture, and end cap colors available
- Pendant mount for multiple ceiling types.
- Many lumen package / wattage options via programmable drivers
- Multiple Kelvin temperature options (3000K, 3500K, 4000K, 5000K)
- Emergency battery backup options available
- · CRI >80 (90 available)
- >50,000 hrs of L70 LED life
- · Rated for dry and damp locations
- 0 10 Volt dimmable 120-277V (120V ELV/TRIAC avail)
- Power factor >0.90
- 5 year warranty





CATALOG#:	
PROJECT:	
TVDE	_

Series PLY23

Geometric LED Pendant Bracket System

ORDERING GUIDE

Factory at your fingertips. Fill in the blanks to create your part number or create a custom configuration. Sample Part Number: PLY23-P-FR-9X29-LT-U24D40-DMV-WH-30K-RD-EM14-P

SERIES	МО	UNTING	DII	FFUSER	WIDTH X I	LENGTH ¹	GEAR			WATTAGE & LUMENS*2
PLY23	Р	Pendant	FR	R Frosted	9X29	9"W × 29"L	LT	Up & Down	U24D40	Uplight 24W & 2760 Lumens, Downlight 40W & 4600 Lumens
					3A23	3 W A 23 L		Down Only	D40	Downlight 40W & 4600 Lumens
					9X53	9"W x 53"L		Up & Down	U48D80	Uplight 48W & 5520 Lumens, Downlight 80W & 9200 Lumens
					3/33	9 W X 33 L		Down Only	D80	Downlight 80W & 9200 Lumens
					9X77	9"W×77"L		Up & Down	U72D120	Uplight 72W & 8280 Lumens, Downlight 120W & 13800 Lumens
					5 W X / / E		Down Only	D120	Downlight 120W & 13800 Lumens	
					9X101	9"W × 101"L		Up & Down	U96D160	Uplight 96W & 11040 Lumens, Downlight 160W & 18400 Lumens
					T T A IST E		Down Only	D160	Downlight 160W & 18400 Lumens	

DF	DRIVER FINISH ³		CCT⁴		FLAIR ⁵		OPTIONS				
DMV	0-10V	WH	White	30K	3000K/>80 CRI	RD	Red		EMERGENCY		CONFIGURATION
	Dimming	BK	Black	35K	3500K/>80 CRI	BL	Blue	EM14	14W Emergency battery backup	-P	Parallel
DMV11	0-10V Dimming Separate drivers for uplight and downlight	SL	Silver	40K 50K	4000K/>80 CRI 5000K/>80 CRI	BK	Matte Black		(integrated in fixtures 4 ft and up)		

Note:

- $\ensuremath{\text{1.}}$ Parallel configurations are measured by an overall system width and length.
- 2. Values shown are totals per system, minimum individual fixture wattage is 10W. Minimum 5W per fixture foot uplight and downlight. Maximum 7W per fixture foot uplight and 14W per fixture foot downlight. For uplight only, change the 'D' to 'U' in the Down Only sections. Power feed cable is 18AWG, power drop is required every 800W or 48 feet for 0-10V dimming, whichever comes first. EM not available in fixtures 4' and shorter if there is uplight and downlight.
- 3. Consult product catalog for more finish color options.
- 4. Consult factory for 90 CRI options.
- 5. NEW! Personalize your lighting even further by choosing a standard flair color for your brackets, at no additional cost, from the guide on the following page.
- 6. HC912 hanging kit comes standard with PLY23 fixtures. Consult factory for other options.
 - * Programmable LED drivers allow custom configured wattages and corresponding lumens.

We reserve the right to change design, materials, LED's and finish in any way that will not alter installed appearance or reduce function and performance.




CATALOG#:	
PROJECT:	
TYPE:	

Series PLY23

Geometric LED Pendant Bracket System

FLAIR BRACKET COLORS AND FINISHES



NOTE: Factory offers any Tiger Drylac RAL finish, contact Saylite for more information. Consult factory to special order custom 'real wood' finishes.

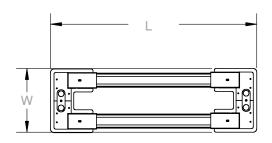


CATALOG#:		
PROJECT:		
TYPF:		

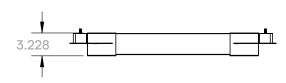
Series PLY23

Geometric LED Pendant Brackets

PRODUCT DIMENSIONS



Sample Part Number	W	L
PLY23PFR9X29LTU24D40DMVWH30KRD-P	9 in.	29.132 in.
PLY23PFR9X53LTU48D80DMVWH30KRD-P	9 in.	53.132 in.
PLY23PFR9X77LTU72D120DMVWH30KRD-P	9 in.	77.132 in.
PLY23PFR9X101LTU96D160DMVWH30KRD-P	9 in.	101.132 in.



*NOTE: This is an example configuration, contact a Saylite representative to create your own custom pattern using the brackets shown on the following pages. Custom patterns will require design and drawing approval.