

# **SSSTR/SSSTS** Series

**SMARTSENSE** LED Wall Mount Rectangular or Half Moon Profile

### **FEATURES & SPECIFICATIONS ABOUT SMARTSENSE**

Our popular SSSTS/SSSTR series linear LED fixtures is now available with integral ultrasonic occupancy sensor to sense motion within a space and automatically turns on lights even when the sensor has no direct line of sight to occupants. After the area is vacated and the time delay has elapsed, the sensors automatically turn the lights off. Ultrasonic detection operates by transmitting sound waves throughout an area and measuring the speed at which they return. Movement increasaes the return frequency, which triggers occupancy. Texas Fluorescents Ultrasonic smartsensors provide functions for testing, overriding the fixture "ON" and a 72 hour lamp burn-in mode.

### **INTENDED USE**

The SSSTS/SSSTR series is a specification grade wall mount for "over the bed" applications, and may also be used in bath, stairwells, and office applications. This luminaire carries up to 58 watts. The rectangular and round shape provide a clean, crisp profiles.

### SIZE H x W in inches (mm)

3.44H x 4.47W Available in 24 1/4" and 46 1/4" lengths

#### MOUNTING

Direct wall mount.

#### **MATERIALS & FEATURES**

Housing is die-formed and embossed code 22 gage steel. Standard finish is high reflectance baked white enamel; custom finishes are available as an option.

Wiring knockouts are provided on back of housing. The clear, ribbed lens is fully captured by the end plate. End cap held in place with acorn nut.

• CONTACT FACTORY for custom options.



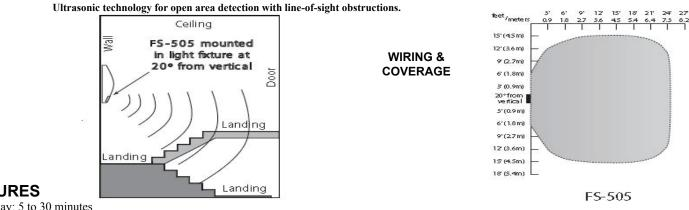
#### Ultrasonic technology for open area detection with line-o-sight obstructions

#### **TYPICAL OPTIONS AND ACCESSORIES**

Custom finishes, convenience outlets, and Emergency battery backup. CONTACT FACTORY for custom. See options page at the end of the T02WallF section, or contact factory for more details.

### APPLICATIONS FOR SMARTSENSE

Typical applications for this SmartSense Series include open office cubicles, offices, conference rooms, restrooms and hallways. This technology also provides superior detection in hard surfaced areas, such as stairwells and hallways. Bi-level lighting control is available (consult factory for options) resulting in up to 66% energy savings for fixtures that are on 24-hours a day, seven days a week while still providing enough light for safety and egress.



### **FEATURES**

Time Delay: 5 to 30 minutes Coverage at 8' height; 24' diameter

\*Consult factory for low wattage lamp that is always on

Saylite 2055 Luna Rd. Suite 142 Carrollton, TX 75006 Phone: 972-247-3171 Fax: 972-247-0200 www.saylite.com emaiil: sales@saylite.com

Catal	og Number:
Notes	



Texas Fluorescents Reinvented



Ultrasonic technology for open area detection with line-o-sight obstructions

# **SSSTR/SSSTS Series**

SMARTSENSE LED Wall Mount Rectangular or Half Moon Profile

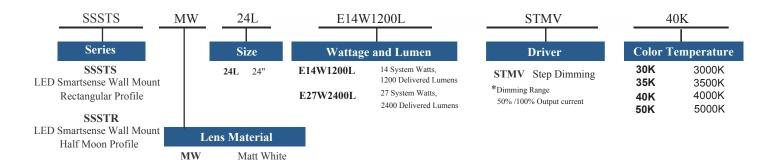




**ORDERING INFORMATION** 

# 24L - <u>Standard</u>

Example: SSSTSMW24LE14W1200LSTMV40K



# 48L - <u>Standard</u>

Example: SSSTSMW48LE36W3500LSTMV40K

SSSTS	MW	48L	E14W	/1200L	STMV	4	10K
Series		Size	Wattag	e and Lumen	Driver	Color T	emperature
SSSTS LED Smartsense Wall Mount Rectangular Profile		<b>48L</b> 48"	E36W3500L E58W5000L	36 System Watts, 3500 Delivered Lumens 58 System Watts, 5000 Delivered Lumens	STMV Step Dimming *Dimming Range 50%/100% Output current	30K 35K 40K 50K	3000K 3500K 4000K 5000K
SSSTR LED Smartsense Wall Mount Half Moon Profile	MW	Lens Material Matt White				CON	

\* Consult for more options

Saylite 2055 Luna Rd. Suite 142 Carrollton, TX 75006 Phone: 972-247-3171 Fax: 972-247-0200 www.saylite.com emaiil: sales@saylite.com

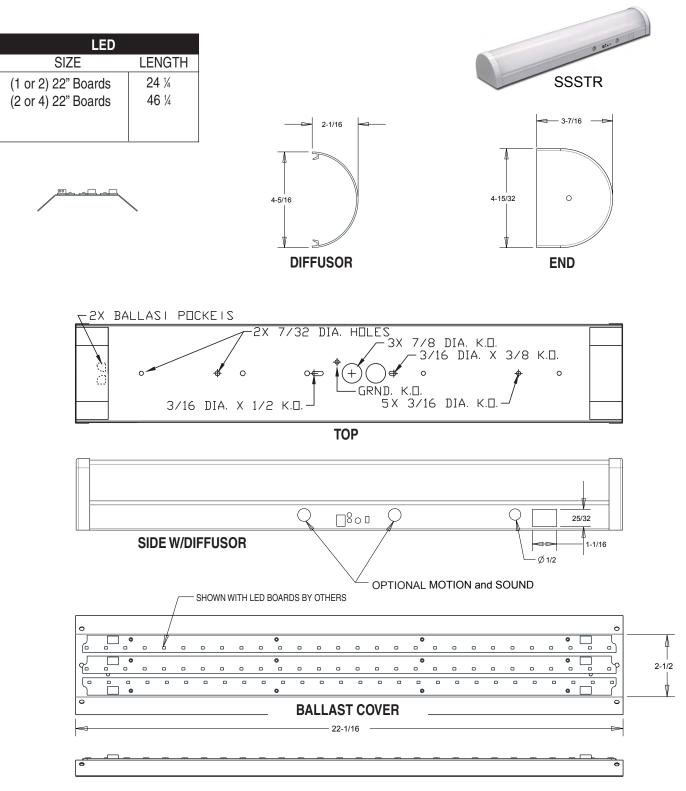
Catalog Number:
Notes:



# Dimensions

# **SSSTR Series**

SMARTSENSE LED Wall Mount Half Moon Profile



Catalog	Number:	
Notes:		



# **SSSTS Series**

SMARTSENSE LED Wall Mount Rectangular Profile



# Dimensions

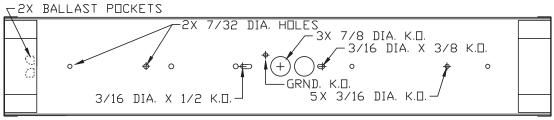
LENGTH
24 ¼
46 ¼



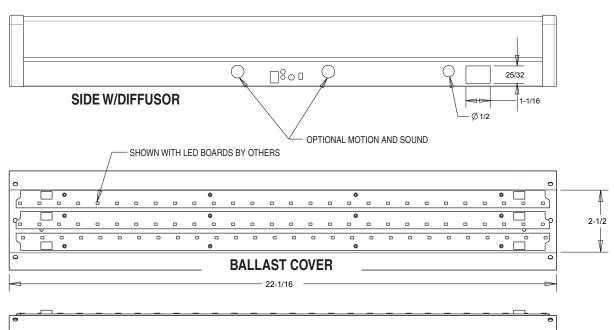


DIFFUSOR





TOP



Catalog Number:	
Notes:	