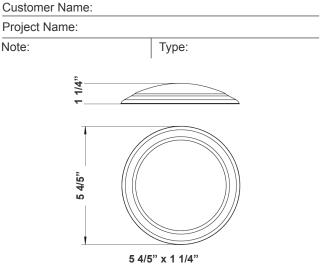
DLS SERIES Residential Lighting

DLS6-MCT-277V





Disk lights have been designed to be a flexible lighting solution for retrofit and new construction applications, Ideal for closets, storage areas, attics, corridors, or general lighting solutions for residential and commercial applications.



Features

- Die-cast Aluminum. Powder-Coated
- Unique DOB (Driver On Board) LED Board Enclosed in Clear PC Cover for Better Wet Location Performance
- Closed Cell Neoprene Foam Gasket
- Multi CCT (Selectable Switch on LED Board Under the Lens)

Technical Specifications

Electrical:

Voltage: 277V AC
Power Factor: >0.90
Wattage: 15W
Efficacy: 67 LPW

Mechanical:

- White Finish
- Die-cast Aluminum. Powder-Coated
- Gasket: Closed Cell Neoprene Foam Gasket
- Fits on 4"Octagonal (40) or 3"Octagonal (30) Electrical Boxes
- Recessed Mounting Kit Included for Recessed/Retrofit Installation
- Maximum Ambient Temperature: 104°F

Rated life: 50,000 hrs

Lighting:

- Lens: White Translucent Acrylic
- LED: Unique DOB (Driver On Board) LED Board Enclosed in Clear PC Cover for Better Wet Location Performance
- Total Lumens: 1000LM
- Color Temperatures: 3000K/ 4000K/ 5000K
- Multi CCT (Selectable Switch on LED Board Under the Lens)
- Color Rendering Index: CRI ≥ 90
- 5-Year Warranty

Applications:

 Disk lights have been designed to be a flexible lighting solution for retrofit and new construction applications, Ideal for closets, storage areas, attics, corridors, or general lighting solutions for residential and commercial applications

Other Models:

• 30W | 1800LM | DLS12-MCT-277V





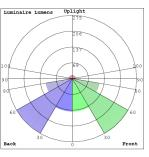


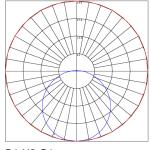






Photometrics: DLS6-MCT-277V





35 30 25 20 15 10 2fc 16 0.5fc 0.1fc 5 Simulation Based on 4000K Area 35'x 35' Mounting Height: 9'

BUG Rating: B1-U2-G1

Other Views:







Side View

Front View

Back View

Performance Table: DLS6-MCT-277V

MODEL NO.	Wattage	Voltage	Lumens	Color Temp.	BUG Rating	LPW
DLS6-MCT-277V	15W	277V	1000LM	3000K/ 4000K/ 5000K	B1-U2-G1	67

Sample Ordering

Model Color Temp

Color Temp. Voltage

DLS6

– MCT –

277V

Factory-Installed Options:

Blank = No Option For Accessories

OPT-EM-DLS6 = MOUNT IN EXTENDED BASE

MOUNTING KIT and OPTION:





Recessed Mounting Kit included

OPT-EM-DLS6 8-1/8" x 1-1/4"

Other Model:



DLS6-MCT-PIR with PIR Motion Sensor



DLS6-MCT





