DLSN SERIES Residential Lighting



DLSN6-27K DLSN6-30K DLSN6-41K DLSN6-50K



Disk lights have been designed to be a flexible lighting solution for retrofit and new construction applications, Ideal for closets, storage areas, attics, corridors, or general lighting solutions for residential and commercial applications.

eatures

- Spun Steel, Powder-Coated
- Unique DOB (Driver On Board) LED Board Enclosed in Clear PC Cover for Better Damp Location Performance

Technical Specifications

Electrical:

- Voltage: 120V AC
- Power Factor: >0.90
- Wattage: 15W
- Efficacy: 63-66 LPW

Mechanical:

- White Finish
- Spun Steel, Powder-Coated
- Fits on 4" Octagonal (40) or 3" Octagonal (30) Electrical •
- Boxes (Adaptor Plate included)
- Maximum Ambient Temperature: 104°F •
- **Closed Cell Neoprene Foam Gasket**
- Suitable for Damp Location with gasket
- Surface Mounting Bracket Included
- Rated life: 50,000 hrs

- White Translucent Acrylic Lens
- JA8-E-2016 & Title 24 Compliant (approved approved by the state of California and registered with the California Energy Commissions (CEC))

Lighting:

- Lens: White Translucent Acrylic
- LED: Unique DOB (Driver On Board) LED Board Enclosed in Clear PC Cover for Better Damp Location Performance
- Dimming: TRIAC Dimming (Using Standard TRIAC
- LED Dimmers)
- Total Lumens: 950-1000LM
- Color Temperatures: 2700K/3000K/4100K/5000K
- Color Rendering Index: CRI ≥ 80
- 5-Year Warranty

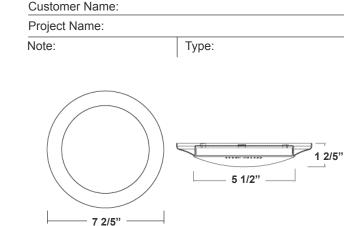
Applications:

Disk lights have been designed to be a flexible lighting solution for retrofit and new construction applications, Ideal for closets, storage areas, attics, corridors, or general lighting solutions for residential and commercial applications

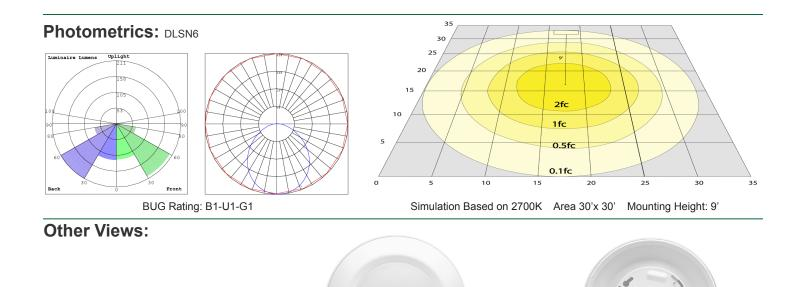
Other Models:

- 15W | 550LM | DLSN4-27K
- 15W | 560LM | DLSN4-30K
- 15W | 580LM | DLSN4-41K
- 15W | 600LM | DLSN4-50K





7 2/5" x 1 2/5"





Comple (Jrdari	ba	100500			
DLSN6-50K	15W	120V	1000LM	5000K	B1-U1-G1	66
DLSN6-41K	15W	120V	980LM	4100K	B1-U1-G1	65
DLSN6-30K	15W	120V	960LM	3000K	B1-U1-G1	64
DLSN6-27K	15W	120V	950LM	2700K	B1-U1-G1	63



Accessories:



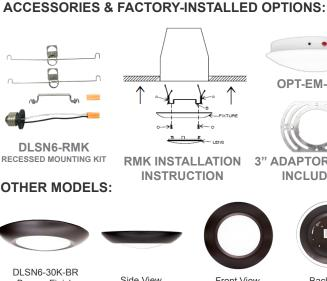
Factory-Installed Options:



Example:

1. DLSN6-30K

2. DLSN6-30K OPT-EM-DLS6 (FOR DSLN6 15W 3000K FIXTURE 120V) (FOR DSLN6 15W 3000K FIXTURE 120V) (MOUNT IN EXTENDED BASE)



OPT-EM-DLS6



3" ADAPTOR PLATE INCLUDED



WESTGATE

