SSL SERIES RESIDENTIAL LIGHTING

SSL6-MCT5

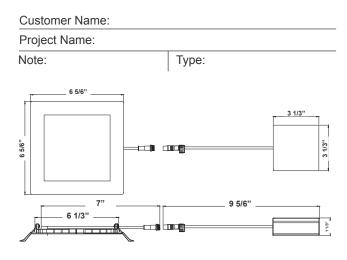
LED ULTRA SLIM RECESSED LIGHTS







WESTGATE THE FUTURE IS HERE...AND IT'S QUITE BRIGHT!



6 5/6" x 3 1/3"

Features

- 6" Smooth Recessed Trim
- Multi CCT (Selectable Switch on the Back of the driver)
- Isolated Driver for Improved Thermal Management
- 5-Year Warranty
- Spun Aluminum with White Powder Coat Finish

Technical Specifications

Electrical:

Voltage: 120V AC
Output Voltage: 36VDC
Power Factor: >0.90

Wattage: 15WEfficacy: 70 LPW

Total Harmonic Distortion: ≤15 %

Mechanical:

- 1/4"Thick
- Die-cast Aluminum with white powder coat finish
- Pot Light Housing is Not Required Even for Insulated Ceiling
- Junction box 1" Thick Included with Fixture
- Typel Crated: Approved for direct contact with insulation
- Maximum Ambient Temperature: -40°F to 104°F
- Damp Location
- 5-Year Warranty

Lighting:

- Dimming: Dimmable
- Lens: 0.125" White Translucent Acrylic
- Can Rotate after Installation to Align
- LED: Seoul DOB (Driver On Board) Technology
- Optics: White Translucent Acrylic
- Total Lumens: 1125LM
- Color Temperatures: 2700K/ 3000K/ 3500K/ 4000K/ 5000K
- Multi CCT (Selectable Switch on the Back of the driver)
- Color Rendering Index: CRI ≥ 80
- Beam Angle: 100°-110°
 Rated life: 50,000 hrs

Applications:

 LED retrofit trim have been designed to be a flexible lighting solution for retrofit and new construction applications, Ideal for closets, storage areas, attics, corridors, or general lighting solutions for residential and commercial applications

Other Models:

• 9W | 630LM | SSL4-MCT5

• 24W | 1800LM | SSL12-MCT5



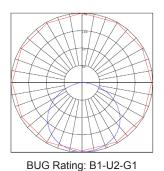


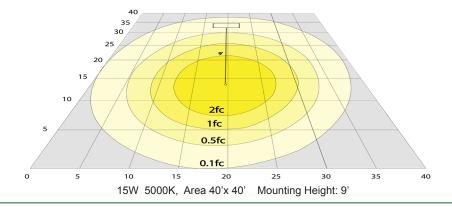






Photometrics: SSL6-MCT5





Other Views:







Front View

Side View

Junction box 1-1/4" thick included with fixtures **Back View**

Performance Table: SSL6-MCT5

MODEL NO.	Wattage	Voltage	Lumens	Color Temp.	BUG Rating	LPW
SSL6-MCT5	15W	120V	1125LM	2700K	B1-U2-G1	70
				3000K		
				3500K		
				4000K		
				5000K		

Sample Ordering

Model

Color Temp.

SSL6

MCT5

Accessories:

Blank = No Option For Accessories

RSL-EXT-10FT-MCT = 10 FT. EXTENSION CABLE FOR USE WITH ALL SLIM LIGHT SSL6-RI = 6" Square Rough-in Plate, 26" Long

RSL-346-RIBH = 3", 4", 6" (ADJUSTABLE)ROUND GALVANIZED PLATE WITH BAR **HANGERS**

SSL6-TRM-BK = 6" Black Clip-on Trim

SSL6-TRM-ORB = 6" Oil-rubbed Bronze Clip-on Trim

SSL6-TRM-CU = 6" Copper Clip-on Trim

SSL6-TRM-BZ = 6" Bronze Clip-on Trim SSL6-TRM-BN = 6" Brushed Nickel Clip-on Trim

SSL6-TRM-CH = 6" Chrome Clip-on Trim

Factory-Installed Option:

Blank = No Option For Accessories

OPT-EM-DL1EXT = EXTERNAL BATTERY BACKUP

Example:

1. SSL6-MCT5

2. SSL6-MCT5



ACCESSORIES:



E-26

Includes Medium Base E-26

Screw-in Adapter That Fits Any

Standard







SSL6-RI 6" Square Rough-in Plate, 26" Long

RSL-EXT-10FT-MCT 10 Ft. Extension Cable For use with all Slim Light





Clip-on Trims BK ORB CU BZ BN CH

SSL-346-RIBH 3", 4", 6" (Adjustable) Square Galvanized plate with Bar Hangers

FACTORY-INSTALLED OPTION:



OPT-EM-DL1EXT EXTERNAL BATTERY BACKUP



Compatible Dimmer List:

MODEL NO.	BRAND	
6631-1LT	LEVITON	
MACL-153MLH-AL	LUTRON	
TGCL-153PH-LA	LUTRON	
DVW-603PGH-WH	LUTRON	
CT-600PR-WH	LUTRON	
LGCL-153PHL-IV	LUTRON	
TGCL-153PH-LA	LUTRON	
LSLV603PWV	LUTRON	
6674-POW	LEVITON	
DVCL-153P	LUTRON	
MSCL-OP153P	LUTRON	
CTCL-153P	LUTRON	
MACL-153M	LUTRON	
HCL453PTCCCV6	PASS & SEYMOUR	
LSLV603PWV	PASS & SEYMOUR	



