

45W LED Parking Garage Canopy



Features


- · Lumileds LED, high luminous efficiency and long working life.
- High efficiency LED Driver, the wide range
- input voltage AC120-277V.
 - Die Cast aluminium cooling design, high quality
- Excellent Optics design, greatly improve the light utilization and evenness.

Motion sensor Control Available (Option)



Product Applications

WSD LED Parking Garage Canopy series can be widely used in indoor or outdoor lighting(Wet location), Excellent for Museums, Art Galleries, Shopping Malls, Parking Gragre, Buildings and many more applications.



















www.wsdled.cc



Specifications

Unit:inch(mm)

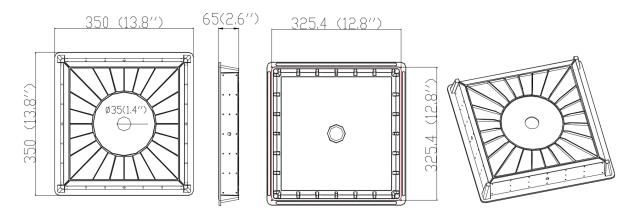
Structure Features

Shell materials: Aluminum & PC.

Finish: Dark Bronze/White

• Net weight: 4.228Kg (9.32 lbs)

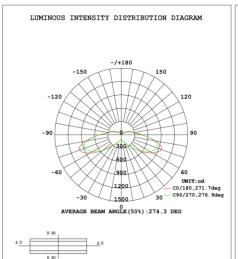
• Product Size:350mm(13.8")*350mm(13.8")*65mm(2.6") Carton Size:429mm(16.9")*428mm(16.8")*166mm6.5")
Patent no.:201730117181.0

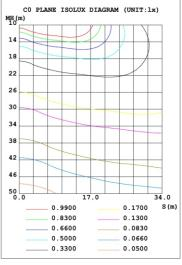



Technical Parameters

WSD-PGC45W27-XXK-[D,W]-[blank,M]								
Power	45W	Lighting Angle	274°					
Input Voltage	AC120-277V	LED Brightness Decay	<5%/6000 hrs					
PF	>0.95	Working Life	>50000 hrs					
Driver Efficiency	>90%	Working Temperature	-30 - +45℃					
Luminous Flux	5483 Lm	Storage Temperature	-40 -+80°C					
Color Temperature	4000K/5000K	Protection Level	Wet Location/IP66					
CRI	Ra>70	Cable	Input Connect, 0.3m					
Uplight	15%	Optional dimming function	1-10Vdc					

Photometry







Example:WSD-PGC45W27-XXK-[D,W]-[blank,M]								
WSD	PGC	45W	27	XXK	D	М		
Conmpany	Product	Power	Voltage	Color Temp	Finish	Motion sensor		
	PGC	45W(45W)	27	40K(4000K)	D	M		
	Parking Garage		AC120-277V	50K(5000K)±500K	Dark Bronze	Motion sensor		
INC	Canopy				W			
					White			

www.wsdled.cc