



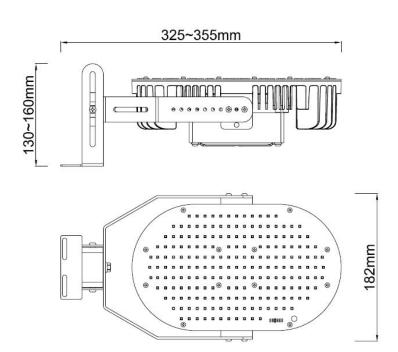


NAME: LED Retrofit Kits

P/N: ZY-SRT-240W

Advantage:

- UL cUL certificate
- > PHILIPS Chip, SUNON fan
- ➢ high CRI
- Mean Well IP65 driver, Input voltage 100-277VAC
- > No UV or IR in the beam
- Easy to install and operate
- Energy saving, long service life
- Light is soft and uniform, safe to eyes
- > Instant start, NO flickering, NO humming
- > Green and eco-friendly without mercury.



Application:

Outdoor Pole/Arm-mounted Area and Roadway Luminaires.



Product Specifications

Product name	LED Retrofit Kits	
Part No	ZY-SRT-240W	
Light Type	Retrofit Kits	
Dimension	(325-355) *182* (130-160) mm	

Technical Characteristic

Color temperature	4000K	4500K	5000K	5700K
CRI	>80			
Lumen	24000-32000LM			
Input Power	240W			
Viewing Angle	120 Degree			
Input Voltage	100-277VAC 50/60Hz			
Driver model	HLG-240H-48B(Mean Well Driver)			
PFC	>0.9			
Equivalent	1800W incandescent / 550W CFL			
Waterproof Rating	IP40			

Materials

LED Brand	PHILIPS
LED Type	3030, 1.5W
LED QTY	273 PCS
Housing	Aluminum
Housing color	Gray

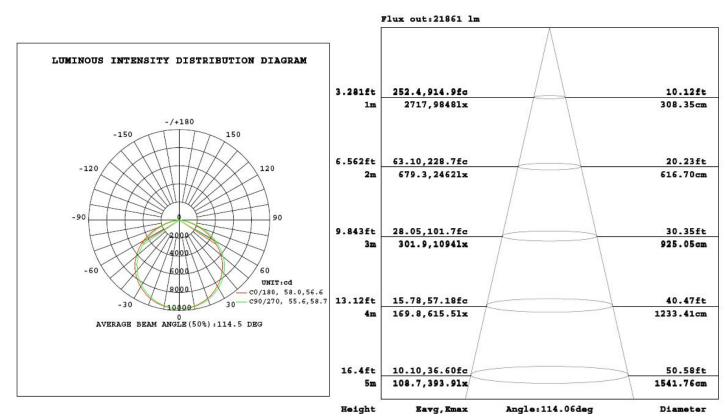
Others

Operating Temperature	-20℃ TO 45℃
Operating Humidity	20%-90% RH
Storage Temperature	-30°C TO 80°C
Storage Humidity	10%-95%
Application	Outdoor Pole/Arm-mounted Area and Roadway Luminaires
Safety Certification	UL, cUL
Warranty Time	5 Years



Light Distribution Testing Parameters

DATA OF LAMP		PHOTOMETRIC DATA Eff: 118.21 lm/W				
MODEL)K Imax (cd)	9834	S/MH(C0/180)	0) 1.29	
NOMINAL POWER(W)	240	LOR (%)	100.0	S/MH(C90/270)	1.26	
RATED VOLTAGE(V)	120	TOTAL FLUX(lm)	28013	η UP, DN (C0-180)	0.1,51.3	
NOMINAL FLUX(lm)	28013.4	CIE CLASS	DIRECT	η UP,DN(C180-360)	0.1,48.5	
LAMPS INSIDE	1	η up(%)	0.2	CIBSE SHR NOM	1.25	
TEST VOLTAGE(V)	120.0	η down(%)	99.8	CIBSE SHR MAX	1.35	



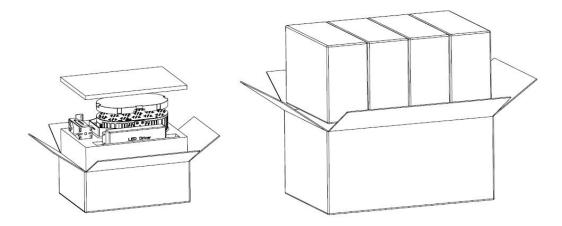
Note: The Curves indicate the illuminated area and the average illumination when the luminaire is at different distance.



Package

Lamps Net Weight: 3.8 Kg/pcs

	Size	Qty/Carton	Weight/Carton
inner box	41*29*16 CM	1	4.7 kg
Outer box	65*42*31 CM	4	20 kg



Notice For User

- Please turn off power before install or change assembly parts.
- ◆ The input voltage and lamps should be matched, after connecting the power line, Please make sure the wiring section is insulated.
- ♦ No-professionals, must not install and disassemble the lamps.

Trouble Shootings

Troubles	Check points
Flickering of the light	Turn off the power and turn on again in 3 minutes. If same phenomena occur, then call agencies
Out of working	Please check the connection